

# Schedule/Contents



# 2010 FOOTBALL SCHEDULE

#### **SEPTEMBER**

11 SOUTHWESTERN\* 6:00 pm

18 PERU STATE TBA

25 @ Ottawa 6:00 pm

#### **OCTOBER**

FRIENDS\*\*

2 MCPHERSON 1:30 pm

16 @ Tabor 1:30 pm

1:30 pm

23 @ Kansas Wesleyan 1:30 pm

30 BETHANY 1:30 pm

#### **NOVEMBER**

6 @ Saint Mary 1:30 pm

13 BETHEL 1:30 pm

\* Warrior Fest
\*\* Homecoming

**HOME GAMES CAPITALIZED** 

### **Table of Contents**

2010 Schedule	1
Sports Information Contact Info	1
2010 Opponents	2
History of the KCAC	3
KCAC Schedules	4
Coach Profiles	5
2010 Season Outlook	8
Numerical Roster	9
Two Deep Chart	11
2009 Recap	12
2009 Game Reviews	13
2009 Statistics	18
All KCAC Award Winners	20
Sterling College Facilities	21
More Than Sport	22

# **Sterling College General Information**

Location: Sterling, KS 67579

Enrollment: 720 Nickname: Warriors

School Colors: Navy Blue, Silver, Crimson Red

Affiliation: National Association of Intercollegiate Athletics (NAIA)

Conference: Kansas Collegiate Athletic Conference (KCAC)

Stadium: Smisor Stadium (3,000, Natural Grass)

President: Dr. Paul J. Maurer Athletic Director: Andy Lambert

Faculty Athletic Representative: Mary Ver Steeg Athletic Department Phone: (620) 278-4324 Athletic Department Fax: (620) 278-4319

## **Sterling College Sports Information**

Sports Information Director: Hans Nickel

Address: 125 West Cooper

Sterling, KS 67579 Office Phone: (620) 278-4656 Moblie Phone: (316) 210-6418

Fax: (620) 278-4319

E-mail: hnickel@sterling.edu Website: www.sterling.edu

## 2010 Opponents

#### MCPHERSON COLLEGE

Game Date - October 2 @ Sterling, KS

**Head Coach - Jeff Bettasso** 

Record at McPherson - 0-0 (0 yrs.)

Overall Record and Year - 0-0 (0 yrs.)

2009 Overall & Conference Record (9-2) (8-1)

SID - Alan Grosbach

Office Phone - (620) 241-0431

Email - grosbaca@mcpherson.edu

Fax - (620) 245-9706

#### PERU STATE COLLEGE

Game Date - September 18 @ Sterling, KS

**Head Coach - Terry Clark** 

2009 Overall Record (7-4)

SID - Ted Harshbarger

Office Phone - (402) 872-2204

Email -tharshbarger@peru.edu

#### TABOR COLLEGE

Game Date - October 16 @ Hillsboro, KS

Head Coach - Mike Gardner

Record at Tabor - 20-3 (2 yrs.)

Overall Record and Year - 45-21 (6 yrs.)

2009 Overall & Conference Record (0-10) (0-9)

SID - Anthony Monson

Office Phone - (620) 947-3121 Ext. 1229

Email - anthonym@tabor.edu

Fax - (620) 947-3789

#### **BETHANY COLLEGE**

Game Date - October 30 @ Sterling, KS

**Head Coach - Jaime Cruce** 

Record at Bethany - 12-18 (4 yrs.)

Overall Record and Year - 12-18 (4 yrs.)

2009 Overall & Conference Record (4-6) (3-6)

SID - Sarah Hawbaker

Office Phone - (785) 227-3311 Ext. 8299

Email - hawbakers@bethanylb.edu

Fax - (785) 227-2289

#### KANSAS WESLEYAN UNIVERSITY

Game Date - October 23 @ Salina, KS

**Head Coach - Dave Dallas** 

Record at KWU - 71-58 (14 yrs.)

Overall Record and Year - 114-93-1 (22 yrs.)

2009 Overall & Conference Record (5-5) (4-5)

SID - David Toelle

Office Phone - (785) 827-5541 Ext. 3146

Email - sportsinfo@kwu.edu

Fax - (785) 827-5541 Ext. 3142

#### SOUTHWESTERN COLLEGE

Game Date - September 11 @ Sterling, KS

**Head Coach - Ken Crandall** 

Record at Southwestern - 8-22 (4 yrs.)

Overall Record and Year - 8-22 (4 yrs.)

2009 Overall & Conference Record (3-7) (3-6)

SID - Jason Jeschke

Office Phone - (620) 229-6218

Email -Jason.Jeschke@sckans.edu

Fax - (620) 229-6124

#### **BETHEL COLLEGE**

Game Date - November 13 @ Sterling, KS

**Head Coach - Travis Graber** 

Record at Bethel - 0-0 (0 yrs.)

Overall Record and Year - 0-0 (0 yrs.)

2009 Overall & Conference Record (3-7) (3-6)

SID - Chad Schilling

Office Phone - (316) 284-5263

Email - chads@bethelks.edu

Fax - (316) 284-5830

#### **OTTAWA UNIVERSITY**

Game Date - September 25 @ Ottawa, KS

**Head Coach - Kent Kessinger** 

Record at Ottawa - 32-30 (7 yrs.)

Overall Record and Year - 32-30 (7 yrs.)

2009 Overall & Conference Record (11-1) (9-0)

SID - Katie Tooley

Office Phone - (785) 242-5200 Ext. 5401

Email - katie.tooley@ottawa.edu

Fax - (785) 229-1015

#### **UNIVERSITY OF SAINT MARY**

Game Date - November 6 @ Leavenworth, KS

**Head Coach - Lance Hinson** 

Record at Saint Mary - 19-30 (6 yrs.)

Overall Record and Year - 19-30 (6 yrs.)

2009 Overall & Conference Record (3-7) (3-6)

SID - Mike Basler

Office Phone - (913) 758-4383

Email - baslerm@stmary.edu

Fax - (913) 758-6313

#### FRIENDS UNIVERSITY

Game Date - October 9 @ Sterling, KS

**Head Coach - Monty Lewis** 

Record at Friends - 51-18 (7 yrs.)

Overall Record and Year - 112-51 (16 yrs.)

2009 Overall & Conference Record (8-2) (7-2)

SID - Scott Robinson

Office Phone - (316) 295-5030

Email -sports\_information@friends.edu

Fax - (316) 295-5030

## **History of the KCAC**



The Kansas Collegiate Athletic Conference, commonly called "The Kansas Conference," is a prominent intercollegiate athletics conference comprised of ten outstanding independent or private institutions of higher education in the state.

The origins of the KCAC are traced to February 15, 1890, when the Kansas Intercollegiate Athletic Association became the result of the first successful attempt at organization among Kansas colleges, "to promote and regulate amateur intercollegiate athletics." At that time the association or conference included not only private universities and colleges but also Kansas Agriculture College (now KSU), Kansas University, and Washburn University. Football seems to have been the major sponsored sport, and Baker University won the championship for the first three or four years.

In about 1902 this early association became allied with the Kansas College Athletic Conference, a group which was the first to adopt a definite set of rules and regulations. It also promoted an annual track and field meet which has continued yearly since, except for World War years. Basketball has been sponsored since 1904. Football was revived in 1907. Tennis began as early as 1912. Golf was added in 1923. By this time the name of the conference had been altered to the Kansas Collegiate Athletic Conference; it had grown to 17 college members and two allied members: Baker, Bethany, Bethel, College of Emporia, Fairmount (now WSU), Friends, Kansas Wesleyan, KSTC of Emporia (now ESU), KSTC of Hays (now FHSU), KSTC of Pittsburg (now PSU), McPherson, Ottawa, St.Benedict's (now Benedictine), St.Mary's, Sterling (formerly Cooper), Southwestern, and Washburn, and with St.John's and Kansas City University (Kansas) as allied members. Kansas University and Kansas Aggies had dropped out earlier to join other conferences. In 1923 the College of Emporia, KSTC of Emporia, KSTC of Hays, KSTC of Pittsburg, Wichita (formerly Fairmount), Southwestern, and Washburn withdrew to form the Central Conference.

The present legal entity comes from a reorganization of the conference when the predecessor Kansas Intercollegiate Athletic Conference formally disbanded on December 1, 1928, and a new conference was formed which again was called the Kansas College Athletic Conference. The members were Baker, Bethany, Kansas Wesleyan, McPherson, Ottawa, and St.Mary's colleges. At that time sportswriters quickly gave the KCAC league a nickname: the "Little Six," in contrast to the Big Six (which became Big Eight, now Big 12) which also was organized in 1928. St.Mary's College was discontinued in 1931. The College of Emporia returned to the fold in 1933, and Bethel was readmitted in 1939. Friends, a former member of the KIAC, was admitted in 1953. Sterling and Southwestern were approved for membership in 1958. In 1968 Tabor College and St. Mary of the Plains College were admitted to make twelve members in the conference, and the conference was organized into Southern and Northern divisions until 1970 – when Baker, College of Emporia, and Ottawa withdrew to join two separate Missouri-based conferences. In the mid-1970s the formal name was changed again to Kansas Collegiate Athletic Conference. In 1975 women's intercollegiate athletics were incorporated into programs of the KCAC. Ottawa was readmitted in 1981, bringing the conference membership to 10. In 1992 St.Mary of the Plains College in Dodge City left the conference and eventually closed. In 1999 Saint Mary College-Leavenworth joined to return the KCAC membership to ten institutions.

The "Kansas Conference" (KCAC) continues to be an all-Kansas conference. The KCAC is an affiliated conference of the National Association of intercollegiate Athletics with headquarters in Kansas City, Missouri. Today the KCAC sponsors conference intercollegiate athletics in football, volleyball, men's cross country, women's cross country, men's soccer, women's soccer, men's basketball, women's basketball, men's indoor track and field, women's indoor track and field, men's outdoor track and field, women's outdoor track and field, baseball, softball, men's golf, women's tennis, and men's tennis.

# **KCAC Schedules**

# KCAC Week - by - Week Schedule

	Aug. 28	Sept. 4	Sept. 11	Sept. 18	Sept. 25	Oct. 2	Oct. 9	Oct. 16	Oct. 23	Oct. 30	Nov. 6	Nov. 13
Bethany			@ USM	vs. Tabor	@ MacMurray	vs. KWU	@ Bethel	vs. SWC	@ Friends	@ Sterling	vs. Ottawa	vs. McP
Bethel			vs. Ottawa	vs. Southern Nazarene	@ KWU	@ Friends	vs. Bethany	@ USM	vs. Tabor	vs. SWC	@ McP	@ Sterling
Friends			vs. McP	@ SWC	@ Tabor	vs. Bethel	@ Sterling	vs. Peru State	vs. Bethany	@ USM	vs. KWU	@ Ottawa
KWU			@ Tabor	vs. USM	vs. Bethel	@ Bethany	vs. Haskell	@ McP	vs. Sterling	vs. Ottawa	@ Friends	@ SWC
McP		vs. Haskell	@ Friends	vs. Ottawa		@ Sterling	vs. USM	vs. KWU	@ SWC	vs. Tabor	vs. Bethel	@ Bethany
Ottawa	vs. Baker		@ Bethel	@ McP	vs. Sterling	@ SWC	vs. Tabor		vs. USM	@ KWU	@ Bethany	vs. Friends
SWC		vs. Panhandle State	@ Sterling	vs. Friends	@ USM	vs. Ottawa		@ Bethany	vs. McP	@ Bethel	@ Tabor	vs. KWU
Sterling			vs. SWC	vs. Peru State	@ Ottawa	vs. McP	vs. Friends	@ Tabor	@ KWU	vs. Bethany	@ USM	vs. Bethel
Tabor			vs. KWU	@ Bethany	vs. Friends	@ Peru State	@ Ottawa	vs. Sterling	@ Bethel	@ McP	vs. SWC	vs. USM
USM		@ Southern Nazarene	vs. Bethany	@ KWU	vs. SWC		@ McP	vs. Bethel	@ Ottawa	vs. Friends	vs. Sterling	@ Tabor

# **KCAC Composite Schedule**

August			October	•				
28	Baker University @ Ottawa	6:00 p.m.	2	McPherson @ Sterling	1:30 p.m.	30	Friends @ Saint Mary	1:30 p.m.
				Ottawa @ Southwestern	1:30 p.m.		Bethany @ Sterling	1:30 p.m.
Septem	ber			Tabor @ Peru State College	2:00 p.m.		Tabor @ McPherson	1:30 p.m.
4	Saint Mary @Southern Naz.	6:00 p.m.		Kansas Wesleyan @ Bethany	7:00 p.m.		Southwestern @ Bethel	1:30 p.m.
	Haskell @ McPherson	7:00 p.m.		Bethel @ Friends	7:00 p.m.		Ottawa @ Kansas Wesleyan	2:00 p.m.
	Panhandle St. @ Southwestern	7:00 p.m.						
			9	Saint Mary @ McPherson	1:30 p.m.	Novem	ber	
11	Bethany @ Saint Mary	2:30 p.m.		Friends @ Sterling	1:30 p.m.	6	Sterling @ Saint Mary	1:30 p.m.
	Southwestern @ Sterling	6:00 p.m.		Haskell @ Kansas Wesleyan	3:00 p.m.		Kansas Wesleyan @ Friends	1:30 p.m.
	Kansas Wesleyan @ Tabor	7:00 p.m.		Tabor @ Ottawa	6:00 p.m.		Bethel @ McPherson	1:30 p.m.
	McPherson @ Friends	7:00 p.m.		Bethany @ Bethel	7:00 p.m.		Ottawa @ Bethany	1:30 p.m.
	Ottawa @ Bethel	7:00 p.m.					Southwestern @ Tabor	1:30 p.m.
			16	Bethel @ Saint Mary	1:30 p.m.			
18	Peru State @ Sterling	1:00 p.m.		Kansas Wesleyan @ McPherson	1:30 p.m.	13	Saint Mary @ Tabor	1:30 p.m.
	Saint Mary @ Kansas Wesleyan	6:00 p.m.		Peru State College @ Friends	1:30 p.m.		Kan. Wesleyan @ Southwestern	1:30 p.m.
	Friends @ Southwestern	7:00 p.m.		Southwestern @ Bethany	1:30 p.m.		Friends @ Ottawa	1:30 p.m.
	Ottawa @ McPherson	7:00 p.m.		Sterling @ Tabor	2:00 p.m.		McPherson @ Bethany	1:30 p.m.
	Tabor @ Bethany	7:00 p.m.					Bethel @ Sterling	1:30 p.m.
	Southern Nazarene @ Bethel	7:00 p.m.	23	Sterling @ Kansas Wesleyan	1:30 p.m.			
				Bethany @ Friends	1:30 p.m.			
25	Bethany @ McMurray College	1:00 p.m.		McPherson @ Southwestern	1:30 p.m.			
	Southwestern @ Saint Mary	1:30 p.m.		Tabor @ Bethel	1:30 p.m.			
	Sterling @ Ottawa	6:00 p.m.		Saint Mary @ Ottawa	7:00 p.m.			
	Bethel @ Kansas Wesleyan	7:00 p.m.						
1	Friends @ Tabor	7:00 p.m.						
		*						

# **Andy Lambert - Head Coach/Athletic Director**



Andy Lambert is entering his seventh season as the head coach of the Sterling College Warrior football program and his fifth year as Athletic Director.

In his past five seasons, Lambert has gone 33-16, leading the Warriors to top three finishes in the Kansas Collegiate Athletic Conference (KCAC) during four of those seasons.

In 2009, the Warriors finished the season with an overall record of 6-4 and finished fourth in the KCAC. During the season, the Warriors led the KCAC in scoring defense. The Warrior defense only gave up 17.3 points per game. On offense, the Warriors ranked second in the KCAC in rushing offense. Offensively, the Warriors were able to gain 173.7 yards per game on the ground.

Prior to coming to Sterling, Lambert served for seven years as the head football coach at Trinity International University in Deerfield, Illinois. During Lambert's last three seasons at Trinity, Lambert led the Trojans to an overall record of 22-11. In 2003, Trinity finished with an overall record of 8-3 and received a #19 national ranking in the National Association of Intercollegiate Athletics (NAIA). The Trojans were also Mid-States West co-conference champions in 2003.

A native of Smith Center, Kansas, Lambert played football for legendary high school coach Roger Barta at Smith Center High School. After graduating from Smith Center High School, Lambert played wide receiver at Dodge City Community College in Dodge City, Kansas.

From Dodge City Community College, Lambert transferred to Trinity International University where he played receiver during his junior and senior seasons.

Lambert holds a master's degree in education from Chicago State University and a bachelor's degree in physical education from Trinity International University.

Andy and his wife Betsy reside in Sterling with their four daughters: Hannah, Lydia, Emma, and Sylvia.



Overall Coaching Record 68-65 (13 yrs)

Record at Sterling 38-22 (6 yrs)

### **Coach Profiles**

# Chuck Lambert - Asst. Head Coach/Def. Corrdinator



Chuck Lambert begins his seventh season as Defensive Coordinator for the Sterling College Warrior football program in 2010.

Lambert's defense ranked first in the KCAC and ninth in the NAIA in scoring defense in 2009, building Lambert's streak of having a defense in the top 25 in the nation in scoring defense to four straight seasons.

Prior to coming to Sterling, Lambert served as head football coach at Lockwood High School in Lockwood, Missouri for five years. During that time, Lambert posted an overall record of 43-14 and was state runner-up in Missouri Class 1A in 2001.

Lambert served as a graduate assistant football coach at Trinity International University for one year following a successful playing career at Trinity.

Coach Lambert is also a graduate of tradition rich Kansas prep powerhouse, Smith Center High School, where he played quarterback for the Redmen.

Lambert holds a master's degree in sports management from American Public University and a bachelor's degree in elementary education from Trinity International University.

Chuck and his wife, Kim, reside in Sterling with their four children: Caleb, Aly, Jake, and Anna.

### **Brian Fish - Offensive Coordinator**



Brian Fish enters his fifth season as offensive coordinator for the Sterling College Warrior football program.

Over the past four seasons, Fish's offense has produced 14 All-Kansas Collegiate Athletic Conference First Team selections and one American Football Coaches Association First Team All-American.

Prior to coming to Sterling, Fish served as an assistant football coach at Malone College in Ohio. From 2000-2005, Fish as QB coach and passing coordinator helped produce the #14 and #20 ranked offense in 2002 and 2004 respectively, two all-conference quarterbacks, and the #9 ranked QB in the nation in 2004.

Fish spent his playing days as a member of the Olivet Nazarene University football team for five seasons. Fish played Receiver and Tight End for Olivet having garnered First Team All Conference as well as Honorable Mention All American on the 1998 team that made it to the NAIA National Championship game.

Fish holds a master's degree in teaching and a bachelor's degree in biology both from Olivet Nazarene University.

Brian and his wife, Jodi resides in Sterling with their daughter, Culley and are expecting their second child in December.

#### Hosea Bell - Defensive Line



Coach Bell enters his fifth season as part of Coach Lambert's staff, serving as defensive line coach. In 2009, Bell's defensive line was an integral part to a defense that held opponents to only 83.6 rushing yards per game.

No stranger to holding the whistle, Bell served from 1989-1992 as an assistant football coach at St. Mary of the Plains College located

in Dodge City, Kansas, and on the Sterling College staff from 1997-2003 including a stint as the defensive coordinator for the Warriors.

Coach Bell holds a bachelor's degree in social work from Tabor College, where Bell was a fullback for four years.

Hosea, his wife Pam, and their nine children (Alyssa, LaChelle, Ashli, Lyric, Arinna, Trevonte, Quentin, Chrys and Kendrick) reside in Sterling.

### Gabe Eliserio - Linebackers/Spec. Team



Gabe Eliserio begins his first year as Inside Linebackers and Special Teams Coordinator for Sterling College.

In 2009, Eliserio coached the defensive secondary at Dordt College where the Defenders ranked #5 in the nation for pass defense.

Eliserio is familiar with Andy Lambert's system, having played for Lambert at Sterling where he earned KCAC All Conference Honorable Mention status as a defensive back and played in the 2008 Senior Bowl Classic. While Eliserio played for the Warriors, the 2007 Warrior defense also ranked #8 in the nation in pass defense efficiency and #16 in the nation in overall scoring defense.

Eliserio holds a master's degree in education and sports administration from East Central University and a bachelor's degree in exercise science from Sterling College.

Gabe and his wife, Dawn, reside in Sterling.

# **Travis Tesone - Wide Receivers**



Coach Tesone begins his third season with the Warriors, continuing his work with the wide receivers

Tesone began his collegiate coaching at Greenville College in Illinois and also played for Coach Lambert at Trinity International.

Having played running back and slot back during college, Tesone brings successful experience to the skill positions. Tesone started all but one game in his four year career with a trip to the NAIA playoffs as a starter.

Tesone holds a bachelor's degree in physical education from Trinity International.

Travis is married to wife Ashley, who also assists with cross country and track.

# Adam Langvardt - RB/Strength & Conditioning



Adam Langvardt enters his second season as running backs and strength and conditioning coach for the Warriors.

Langvardt was an All-Conference running back for the Warriors in the 2006 and 2007 seasons, having averaged 5.4 yards per rush over those two seasons.

Langvardt also gained 1,200 yards combined with six touchdowns.

Langvardt hold a bachelor's degree in exercise science and education from Sterling College.



## **Rebounding in 2010**

The Warriors look to come back strong in 2010 following a 2009 finish of 6-4, 5-3 in the Kansas Collegiate Athletic Conference (KCAC). Sterling returns seven starters both on offense and on defense. The experience will help, as the Warriors face a tough stretch in late September and early October, facing the top three 2009 finishers in the KCAC in back to back weeks.

Offensively, the Warriors return senior running back Rashard Colquitt. Colquitt led the Warriors in rushing yards in 2009, averaging 83.5 yards per game. In 2010, Colquitt will have the opportunity to gain large chunks of yardage on the ground behind returning senior linemen Mike Danski, Tory King, and Chandler Keenan. Even with the return of senior Keoki Burbank, the quarterback position is an area of concern for Sterling. With Matt James coming to Sterling to play wide receiver from Golden West College, the Warriors are looking to improve on a passing offense that ranked last in the KCAC in 2009.

Last season, the Sterling offense became one dimensional, relying strictly on the run. In 2010, the Warriors are looking to add balance to their offensive attack. Eli Copeland and James Morley will compliment the incoming James at wide receiver.

"We must get better in our passing game to have a chance. Our ability to protect our skill level and talent at receiver, and our quarterback play must all improve," said Sterling College head coach Andy Lambert.

On the defensive side of the ball, Sterling will have to adjust to the loss of linebackers Justin Hejney and Austin Kingsbury. However, the Warrior defense returns seven starters along with safeties Brock Frank and Tate Arnold from the #9 ranked scoring defense in the NAIA and the top ranked scoring defense in the KCAC. To help retool the defense, the Warriors have brought in defensive lineman Kyle Dillard from the College of the Redwoods. Dillard will help KCAC All-Conference Honorable Mention defensive lineman Mike Jones solidify the Sterling College defensive line.

"Our defense gave up the fewest points in the conference last season. We must replace a safety and get very good play from our outside linebackers early to be a great defense this year," Lambert said.

The schedule is favorable for the Warriors this year with six home games and only four road games. Five of the six home games are also KCAC contests. Sterling kicks off the season at home on September 11 in a KCAC match-up against Southwestern College.

For more information about the 2010 Sterling College Warrior football team, visit www.sterling.edu

# **Numerical Roster**

,,	LACTNIABAE	FIDOT NAME	111	34/1	D	0.1	Clata	Ele selecter
#	LAST NAME	FIRST NAME	Ht.	Wt.	Pos.	City	State	Eligibility
1	Dunbar	Cory	5'10"	165 475	DB	Palmetto	FL	JR
2	Frank	Brock	6'0"	175 105	DB	Reno	NV	JR CD
5	Burbank	Keoki	6'0"	195	QB	Eureka	CA	SR
6 7	Garcia	Joey	5'10"	190	QB	La Crosse	KS	SR SR
	Colquitt Talton	Rashard	5'10"	205	RB	Corrigan	TX	
9	Arnold	Michael	5'8"	140	DB DB	Detroit	MI	JR JR
10		Tate	6'2"	190		Lebanon	KS	
12	Mahla	James	6'1"	210	QB	Spring Hill	FL	SO SO
13 16	Coleman	Jordan	6'5" 6'0"	200	QB	North Point Carrier	FL	SO
1	Wheeler	Josh		205	K	Eddy	TX	JR
18	Drake	Andrew	6'1"	200	RB	Craig	СО	JR SO
19	Tesfay	Sened	6'0"	185	QB	Chicago	IL TV	SO
20	Conrad	Jeremy	5'9"	170 475	RB	Troy	TX	SO SO
23	Alton	Tyler	5'10"	175 405	WR	Arvada	CO	SO SO
24	Bell	Renard	5'10"	185	DB	Palmetto	FL	SO SD
25	McEachern	Clay	5'10"	170 475	WR	Chase	KS	SR
26	Hook	Aric	5'10"	175	DB	Kingman	KS	SO
27	Gillen	Brayton	5'11"	210	LB	Smith Center	KS	JR
29	Rempe	Trevor	5'9"	170 105	DB	Smith Center	KS	SO SO
30	Goering	Bradley	5'11"	195	RB	Inman	KS	SO
31	Morley	James	5'11"	180	LB	Colorado Springs	CO	SO SD
32	Wray IV	David	5'10"	195	RB	Houston	TX	SR
33	Bennett	Matt	5'11"	165	DB	Sterling	KS	SO
34	Koops	Steffan	5'11"	210	LB	Downs	KS	JR SO
35	Engelken	Shane	6'3"	210	WR	Greensburg	KS	SO
37	Stanton	Jarrett	5'10"	165	DB	Holcomb	KS	SO
39	Dobbins	Erik	5'10"	190	LB	Lyons	KS	JR
43	Guthmiller	David	5'8"	230	RB	St. Francis	KS	SO
44	Murphy	Lance	5'10"	200	LB	Gorham	KS	SO
45	Rice	Kerby	5'10"	205	LB	Athol	KS	SO
46	Schoepflin	Jeremiah	6'1"	178	LB	Arvada	CO	SO
47	Morley	Mark	6'1"	215	TE	Colorado Springs	CO	JR
48	Harmon	Danny	5'10"	200	LB	Sterling	KS	SO
50	Musser	Chad	5'11"	220	LB	Anaheim	CA	SO
53	Mestdagh	Sean	5'9"	200	DL	Arvada	CO	SO
54	Morrison	Brad	6'2"	230	OL OL	Lamar	CO	SR
55	Keenan	Chandler	6'0"	275	OL	Stafford	KS	SR
57	Noller	Brian	5'9"	180	LB	Russel	KS	SO
63	Halcromb	Chris	5'10"	265	OL OL	Diamond Bar	CA	SO
64	Robbins	Matt	6'1"	260	OL	Mena	AR	SO
66	Nolan	Carl	6'3"	370	OL	Osceola	AR	JR
67	Shannon	William	5'9"	215	OL OL	Grafton	OH	SO
68	Danski	Mike	5'10"	270	OL	Venice	FL	SR
69	Hinson	Blake	6'0"	235	OL	Estes Park	CO	S0

# **Numerical Roster**

#	LAST NAME	FIRST NAME	Ht.	Wt.	Doe	City	State	Eligibility
70	Grabowski	John	п <b>ι.</b> 5'8"	wt. 205	DL	Lincoln	NE NE	SR
71	Berry	Roy	6'5"	260	OL	Calhan	CO	SO SO
73	Ralston	Kelby	6'0"	240	OL	Great Bend	KS	SO
74	Willis	Eric	5'11"	220	DL	Denver	CO	S0
75	Oswald	Taylor	6'4"	290	OL	Larkspur	CO	SO
77	Worsham	Brett	6'3"	265	OL	Springfield	TN	SO
78	King	Tory	6' <b>1</b> "	280	OL	Bradenton	FL	SO
79	Westmoreland	Jarred	6'2"	305	OL	Hutchinson	KS	SO
80	Sperber	Aaron	6'1	185	WR	Oakley	KS	SO
81	Waters	Logan	5'10"	175	WR	Greensburg	KS	SO
83	Copeland	Eli	5'7"	145	WR	Wichita	KS	SO
84	Seda	David	5'10"	200	TE	Blue Lake	CA	SR
87	Morley	Grant	6'0"	195	WR	Colorado Springs	CO	JR
88	Sparks	lan	6'0"	240	TE	Winterset	IA	S0
89	Beltz	Kyle	5'10"	180	WR	Greensburg	KS	S0
90	Dunn	Doug	6'3"	180	K	Arlington	TX	S0
91	Medina	Jesse	5'11"	230	DL	Minneola	KS	SO
93	Boos	Joshua	6'2"	240	DL	Carrollton	TX	SO
94	Walker	Timothy	5'9"	275	DL	Stillwater	OK	SO
95	Jones	Michael	6'1"	230	DL	Houston	TX	JR
97	Dominquez	Andrew	5'7"	240	DL	Troy	KS	JR
98	Edwards	James	5'10"	220	DL	Hutchinson	KS	S0
99	Ritta	Jon	6'2"	200	DL	Marquette	NE	S0
	Bundrage	Jesse	6'0"	185	QB	Palmetto	FL	JR
	Clemons	Kellen	5'9	170	RB	Jacksonville	FL	FR
	Curiel	Jo Jo	5'9	165	WR	Pomona	CA	FR
	Finder	Kyle	6'2	260	DL	Kingman	KS	FR
	Nowak	Klayton	6'1"	240	DL	Russell	KS	FR
	Turner	Tommie	5'11"	200	LB	Hayward	CA	JR
	Vann	Watie	5'9"	175	RB	Stillwell	OK	FR
	Kendig	Jesse	5'10"	215	LB			JR
	Garcia	Jeremy	5'10"	180	DB			SO
	Echer	Jordan –	5'9"	285	OL			FR
	Jantz	Truk	6'3"	185	WR			JR
	Hernandez	Robbie	5'9"	170	DB			FR
	Dillard	Kyle	5'10"	225	DL			JR
	Bradshaw	Josh	6'0"	200	LB			JR
	Turner	Antoine	5'11"	215	LB			JR SO
	Pittman	Blaine	6'0" 5'10"	315	OL DI			SO SB
	Story Lehmann	Chris Kris	5'10" 5'10"	260 205	DL LB			SR FR
	Siavashani	Kris Elias	6'0"	205 250	OL			JR
	Ruff	Lucas	5′11"	285	OL OL			FR
	NUII	Lucas	2 11	200	OL			IU

# 2-Deep Chart

Number	Offense	Ht	Wt	Yr	Number	Defense	Ht	Wt	Yr
Nulliber	Split Tackle	п	VVL	"	Nulliber	Field End	пι	VVL	11
63	Chris Halcromb	5'10"	265	SO	43	David Guthmiller	5'8"	230	S0
	Kyle Finder	6'2"	260	RFR	53	Sean Mestdagh	5'9"	200	S0
	Split Guard					Nose			
66	Carl Nolan	6'3"	370	JR		<b>Chris Story</b>	5'10"	260	SR
75	Taylor Oswald	6'4"	290	SO	97	Andrew Dominquez	5'7"	240	JR
	Center					Bound End			
55	Chandler Keenan	6'0"	275	SR	95	Michael Jones	6'1"	230	JR
52	Mike Hensley	6'0"	270	SO	54	Brad Morrison	6'2"	230	SR
	Tight Guard					Mike			
68	Mike Danski	5'10"	270	SR	48	Danny Harmon	5'10	200	S0
64	Matt Robbins	6'1"	260	SO	27	Brayton Gillen	5'11	210	JR
	Tight Tackle					Will			
77	Brett Worsham	6'3"	265	S0	44	Lance Murphy	5'10	200	S0
93	Joshua Boos	6'2"	240	SO	45	Kerby Rice	5'10	205	S0
	Tight End					Rush			
84	David Seda	5'10	200	SR		Tommie Turner	5'11"	200	RJR
35	Shane Engelken	6'3"	210	SO		Kris Lehmann	5'10"	205	FR
	FB					Drop			
32	David Wray IV	5'10"	195	SR	57	Brian Noller	5'9	180	S0
18	Andrew Drake	6'1"	200	JR	31	James Morley	5'11"	180	S0
	ТВ					Strong Safety			
7	TB Rashard Colquitt	5'10	205	SR	10	<b>Strong Safety</b> Tate Arnold	6'2	190	JR
7		5'10 5'9	205 170	SR RFR	10 26		6'2 5'10"		JR SO
7	Rashard Colquitt					Tate Arnold Aric Hook			
7 25	Rashard Colquitt Kellen Clemons					Tate Arnold			
	Rashard Colquitt Kellen Clemons SB	5'9	170	RFR	26	Tate Arnold Aric Hook Free Safety	5'10"	175	S0
	Rashard Colquitt Kellen Clemons  SB Clay McEachern	5'9 5'10	<b>170 170</b>	RFR SR	26	Tate Arnold Aric Hook Free Safety Brock Frank	5'10" 6'0"	175 175	SO JR
	Rashard Colquitt Kellen Clemons  SB Clay McEachern Jo Jo Curiel	5'9 5'10	<b>170 170</b>	RFR SR	26	Tate Arnold Aric Hook  Free Safety Brock Frank Matt Bennett	5'10" 6'0"	175 175	SO JR
25	Rashard Colquitt Kellen Clemons  SB Clay McEachern Jo Jo Curiel  SE	5'9 5'10 5'9	170 170 165	SR RFR	26 2 33	Tate Arnold Aric Hook  Free Safety Brock Frank Matt Bennett  Corner	5'10" 6'0" 5'11"	175 175 165	JR SO
25 83	Rashard Colquitt Kellen Clemons  SB Clay McEachern Jo Jo Curiel  SE Eli Copeland Aaron Sperber	5'9 5'10 5'9 5'7"	170 170 165	SR RFR	26 2 33	Tate Arnold Aric Hook  Free Safety Brock Frank Matt Bennett  Corner Mike Talton	5'10" 6'0" 5'11"	175 175 165	JR SO JR
25 83	Rashard Colquitt Kellen Clemons  SB Clay McEachern Jo Jo Curiel  SE Eli Copeland	5'9 5'10 5'9 5'7"	170 170 165	SR RFR	26 2 33	Tate Arnold Aric Hook  Free Safety Brock Frank Matt Bennett  Corner Mike Talton Jarrett Stanton	5'10" 6'0" 5'11"	175 175 165	JR SO JR
25 83 80	Rashard Colquitt Kellen Clemons  SB Clay McEachern Jo Jo Curiel  SE Eli Copeland Aaron Sperber  QB	5'9 5'10 5'9 5'7" 6'1	170 170 165 145 185	SR RFR SO SO	26 2 33 9 37	Tate Arnold Aric Hook  Free Safety Brock Frank Matt Bennett  Corner Mike Talton Jarrett Stanton  Corner	5'10" 6'0" 5'11" 5'8 5'10"	175 175 165 140 165	JR SO JR SO
25 83 80	Rashard Colquitt Kellen Clemons  SB Clay McEachern Jo Jo Curiel  SE Eli Copeland Aaron Sperber  QB Joey Garcia	5'9 5'10 5'9 5'7" 6'1 5'10"	170 165 145 185	SR RFR SO SO	26 2 33 9 37	Tate Arnold Aric Hook  Free Safety Brock Frank Matt Bennett  Corner Mike Talton Jarrett Stanton  Corner Renard Bell	5'10" 6'0" 5'11" 5'8 5'10"	175 175 165 140 165	JR SO JR SO
25 83 80	Rashard Colquitt Kellen Clemons  SB Clay McEachern Jo Jo Curiel  SE Eli Copeland Aaron Sperber  QB Joey Garcia	5'9 5'10 5'9 5'7" 6'1 5'10"	170 165 145 185	SR RFR SO SO	26 2 33 9 37	Tate Arnold Aric Hook  Free Safety Brock Frank Matt Bennett  Corner Mike Talton Jarrett Stanton  Corner Renard Bell Cory Dunbar	5'10" 6'0" 5'11" 5'8 5'10"	175 175 165 140 165	JR SO JR SO
25 83 80	Rashard Colquitt Kellen Clemons  SB Clay McEachern Jo Jo Curiel  SE Eli Copeland Aaron Sperber  QB Joey Garcia	5'9 5'10 5'9 5'7" 6'1 5'10"	170 165 145 185	SR RFR SO SO	26 2 33 9 37 24 1	Tate Arnold Aric Hook  Free Safety Brock Frank Matt Bennett  Corner Mike Talton Jarrett Stanton  Corner Renard Bell Cory Dunbar  Kicker Doug Dunn	5'10" 6'0" 5'11" 5'8 5'10" 5'10"	175 165 140 165 185 165	JR SO JR SO JR
25 83 80	Rashard Colquitt Kellen Clemons  SB Clay McEachern Jo Jo Curiel  SE Eli Copeland Aaron Sperber  QB Joey Garcia	5'9 5'10 5'9 5'7" 6'1 5'10"	170 165 145 185	SR RFR SO SO	26 2 33 9 37 24 1	Tate Arnold Aric Hook  Free Safety Brock Frank Matt Bennett  Corner Mike Talton Jarrett Stanton  Corner Renard Bell Cory Dunbar  Kicker	5'10" 6'0" 5'11" 5'8 5'10" 5'10"	175 165 140 165 185 165	JR SO JR SO JR

### **Road Troubles**

The Sterling College Warrior football program finished the 2009 season with a record of six wins and four losses while placing fourth in the Kansas Collegiate Athletic Conference (KCAC).

At home, the Warriors were able to protect the home field, winning three out of their four home games. The only home loss came against eventual KCAC Champion Ottawa University in a tightly contested game.


On the road, the Warriors were able to win three of the six games. Out of the three losses on the road, the closest game was a 21-0 loss to McPherson College.

Offensively, the Warriors struggled in 2009. The offense ranked in the bottom half of the KCAC, only scoring 20.3 points per game. The rushing game ranked second overall in the KCAC with 173.7 rushing yards per game, but passing offense ranked last in the KCAC with 118.9 passing yards per game. A poor passing game handcuffed Sterling College all year long, putting a lot of pressure on the Warrior defense to win games.

The Warrior defense stepped up to the challenge in 2009 by being the top defense in the KCAC. Sterling College only allowed 17.3 points per game during the 2009 season, making up for the dismal offensive performance.

Rashard Colquitt headlined the list of the Sterling College football players to receive All-KCAC Honors by being named to the All-KCAC First Team Offense as a running back. Members of the All-KCAC Second Team were Mike Danski as an offensive lineman and Austin Kingsbury as a linebacker. Warriors that received All-KCAC Honorable Mention were Ray Smith (offensive line), Drew Lott (defensive back), Justin Hejny (linebacker), Quinton Burgess (defensive line), and Mike Jones (defensive line).





# Sterling 17, Southwestern 7 September 12, 2009 Winfield, Kansas

The Warriors opened the season with a win in Winfield, Kansas over Southwestern College, defeating the Moundbuilders 17-7 in a closely contested game.

Sterling led 10-7 going into halftime with the touchdown coming from a Joey Garcia two yard run. In the second half, Clay McEachern was able to put the Warriors ahead by two scores by scoring a touchdown on a 10 yard reception.

The Sterling College defense held strong in the fourth quarter, bringing the victory home for the Warriors. Southwestern was only able to gain a total of 133 yards rushing compared to the Warriors' 226 yards rushing.

#### **SCORING BY QUARTERS**

Sterling College	7	3	7	0	17
Southwestern	7	0	0	0	7

#### **SCORING SUMMARY**

First Quarter

11:39 SWC - Jeff Schaefer 17 yd pass from Jordan Barrett (Austin Ledy kick)

03:56 STER - Joey Garcia 2 yd run (Doug Dunn kick)

Second Quarter

05:52 STER - Doug Dunn 25 yd field goal

Third Quarter

00:16 STER - Clay McEachern 10 yd pass from Keoki Burbank (Doug Dunn kick)

Fourth Quarter

#### **TEAM STATISTICS**

	Sterling	Southwestern
First Downs	25	17
Rushes/Yards	47/226	31/133
Passing Yards	123	140
Passes (Att/Comp/Int)	30/15/1	27/12/3
Total Plays/Offense	77/349	58/273
Return Yards	5	58
Interception Returns/Yards	3/10	1/9
Fumbles/Lost	0/0	0/0
Punts/Average	4/33.3	3/35.7
Penalties/Yards	5/50	5/60
Possession Time	28:16	23:53

#### **INDIVIDUAL STATISTICS**

Rushing - - Sterling: Colquitt 26-141, Wray IV 5-47, Garcia 9-31 [1 TD], Burbank 6-7; Southwestern: Coppock 14-65, Evans 7-45, Barrett 6-11, Royals 1-9

Passing – **Sterling**: Burbank 30-15-1-123 [1 TD]; **Southwestern**: Barrett 27-12-3-140 [1 TD]

Receiving – **Sterling**: Garcia 9-84, McEachern 3-24 [1 TD], Wray IV 1-11, Davies 1-8; **Southwestern**: Schaefer 4-77 [1 TD], Coppock 3-20, Fowler 2-15, Royals 1-13

# Sterling 23, Peru State 7 September 19, 2009 Peru, Nebraska

Sterling College traveled to Peru, Nebraska to play Peru State, winning the game by a score of 23-7.

A slow start had the Warriors down at the end of the first quarter 0-7. Sterling was able to then score 23 unanswered points during the second and third quarters, holding off Peru State for the victory.

The strong running game of the Warriors was the key to the victory. Sterling was able to gain 211 yards on the ground led by Joey Garcia's 94 yards rushing. In comparison, Peru State was only able to gain 110 yards rushing.

#### **SCORING BY QUARTERS**

Sterling College	0	10	13	0	23
Peru State	7	0	0	0	7

#### **SCORING SUMMARY**

First Quarter

00:00 PERU – Mike Brown 7 yd pass from Curtis Thompson (Zach Kohlhoff kick)

Second Ouarter

03:07 STER - Doug Dunn 25 yd field goal

00:41 STER - Tyler Aton 39 yd pass from Keoki Burbank (Doug Dunn kick) Third Quarter

14:12 STER - Joey Garcia 5 yd run (Doug Dunn kick)

09:00 STER – Rashard Colquitt 21 yd pass from Keoki Burbank (Doug Dunn kick blocked)

Fourth Quarter

#### **TEAM STATISTICS**

	Sterling	Peru
First Downs	24	18
Rushes/Yards	45/211	35/110
Passing Yards	144	144
Passes (Att/Comp/Int)	22/12/1	44/18/2
Total Plays/Offense	67/355	79/254
Return Yards	77	118
Interception Returns/Yards	2/0	1/0
Fumbles/Lost	1/1	1/1
Punts/Average	5/30.0	3/37.3
Penalties/Yards	6/59	4/37

#### **INDIVIDUAL STATISTICS**

Rushing - - **Sterling**: Garcia **15**-94 [**1** TD], Colquitt **12**-66, Wray IV 7-40, Goering 2-14, Drake **1-1**, Burbank 7-(-3); **Peru**: Noojin **12**-72, Jeter 8-22, Thompson **12-10**, Powell 3-6

Passing – **Sterling**: Burbank 22-12-1-144 [2 TD]; **Peru**: Thompson 43-17-2-144 [1 TD], Kohlhoff 1-1-0-0

Receiving – **Sterling**: Garcia 4-35, McEachern 3-23, Dunbar 2-22, Alton 1-39 [1 TD], Drake 1-4, Colquitt 1-21 [1 TD]; **Peru**: Edelman 7-69, Wallinger 5-44, Brown 3-24 [1 TD], Jeter 1-3, Powell 1-4, Mertens 1-0

## Ottawa 23, Sterling 21 September 26, 2009 Sterling, Kansas

The Warriors lost to Ottawa University 21-23 after Ottawa made a strong comeback in the fourth quarter, making up a 14 point deficit.

Sterling College took a 14 point lead into the fourth quarter after a strong third quarter, only to be thwarted by the strong offensive attack of Ottawa University.

The passing game appeared to be the difference in the game, as Ottawa University was able to gain 356 yards in the air while Sterling could only counter with 186 yards. Clay McEachern had a strong receiving day for the Warriors, catching five passes for 88 yards.

#### **SCORING BY QUARTERS**

Ottawa Univ.	0	7	0	<b>1</b> 6	23
Sterling College	0	7	14	0	21

#### **SCORING SUMMARY**

First Quarter

Second Quarter

13:29 OTT – Taylor Burnett 10 yd pass from Ethan Haller (Casey Wieder kick) 07:57 STER – Cory Dunbar 32 yd pass from Keoki Burbank (Doug Dunn kick) Third Ouarter

08:32 STER - Rashard Colquitt 1 yd run (Doug Dunn kick)

06:13 STER - Rashard Colquitt 1 yd run (Doug Dunn kick)

Fourth Quarter

13:21 OTT - Casey Wieder 21 yd field goal

08:41 OTT - Clarence Anderson 56 yd pass from Ethan Haller (Casey Wieder kick)

03:43 OTT - Clarence Anderson 3 yd run (Casey Wieder kick no good)

#### **TEAM STATISTICS**

	Ottawa	Sterling
First Downs	24	20
Rushes/Yards	25/41	48/164
Passing Yards	356	186
Passes (Att/Comp/Int)	53/28/2	28/17/0
Total Plays/Offense	78/397	76/350
Return Yards	100	81
Interception Returns/Yards	0/0	2/13
Fumbles/Lost	1/1	0/0
Punts/Average	3/32.3	4/37.5
Penalties/Yards	4/44	9/144
Possession Time	22:28	37:32

#### **INDIVIDUAL STATISTICS**

Rushing. – **Ottawa**: Baer 10-46, Tucker 6-22, Anderson 1-3 [1 TD], Cebold 1-(-15), Haller 3-(-17); **Sterling**: Coquitt 28-136 [2 TD], Garcia 11-20, Burbank 8-14, McEachern 1-(-6)

Passing – **Ottawa**: Haller 53-28-2-356 [2 TD]; **Sterling**: Burbank 27-17-0-186 [1 TD]

Receiving – Ottawa: Anderson 10-167 [1 TD], C. Schultz 8-102, Z. Schultz 4-43, Burnett 3-31 [1 TD], Tucker 3-13; Sterling: Garcia 7-38, McEachern 5-88, Dunbar 3-56 [1 TD], Alton 1-2, Colquitt 1-2

# Sterling 0, McPherson 21 October 3, 2009 McPherson, Kansas

Good fortune was not in the Warriors' deck as they traveled to McPherson to play the Bulldogs. Sterling College lost to McPherson College in a 21-0 shutout

McPherson scored 14 points against the Warriors in the second quarter and never looked back.

The Warriors weren't able to get anything going offensively as they were hounded by the Bulldog defense all night. Turnovers were a problem for the Warriors, who had four. As the Warrior offense struggled, so did the defense. McPherson was able to gain 425 yards of total offense against the regularly solid Warrior defense.

#### **SCORING BY QUARTERS**

Sterling College	0	0	0	0	0
McPherson Coll	0	14	0	7	21

#### **SCORING SUMMARY**

First Quarter

Second Quarter

14:29 MCP – Stephen Harrison 21 yd pass from Shane Mascarenas (Travis Eason kick)

06:44 MCP – Andy Skinner 20 yd pass from Shane Mascarenas (Travis Eason kick)

Third Quarter

Fourth Quarter

06:22 MCP – Aaron Lafitte 68 yd pass from Shane Mascarenas (Travis Eason kick)

#### **TEAM STATISTICS**

	Sterling	McPherson
First Downs	10	21
Rushes/Yards	32/66	40/98
Passing Yards	90	327
Passes (Att/Comp/Int)	29/13/3	31/22/2
Total Plays/Offense	61/156	71/425
Return Yards	116	34
Interception Returns/Yards	2/4	3/15
Fumbles/Lost	2/1	4/3
Punts/Average	8/37.9	4/29.3
Penalties/Yards	2/20	5/45
Possession Time	24:51	33:45

#### **INDIVIDUAL STATISTICS**

Rushing - - Sterling: Colquitt 18-33, Arnold 1-31, McEachern 1-4, Wray IV 1-3, Garcia 4-3, Burbank 7-(-8); McPherson: Lafitte 17-55, German 5-18, Mascarenas 9-17, Smith 5-12, Duval 1-7, Bohanon 1-(-2), Skinner 1-(-2), Harrison 1-(-7)

Passing – **Sterling**: Burbank 29-13-3-90; **McPherson**: Mascarenas 31-22-2-327 [3 TD]

Receiving – **Sterling**: Colquitt 4-34, Garcia 4-38, McEachern 2-6, Alton 1-(-3), Dunbar 1-4, Lovercamp 1-11; **McPherson**: Harrison 7-103 [1 TD], White 6-70, Skinner 3-36 [1 TD], Lafitte 3-86 [1 TD], Duval 1-17, Brown 1-7, Bohanon 1-8

## Sterling 6, Friends 30 October 10, 2009 Wichita, Kansas

Sterling College avoided being shut out for the second straight game, but was unable to overcome Friends University, falling to the Falcons 6-30

The Warriors' lone touchdown came in the third quarter on a four yard reception by Clay McEachern.

Sterling struggled on both sides of the football for the second straight week. Offensively, the Warriors were only able to gain 188 yards while giving up 434 yards on defense.

#### **SCORING BY QUARTERS**

Sterling College	0	0	6	0	6
Friends Univ.	0	16	0	14	30

#### **SCORING SUMMARY**

First Ouarter

Second Quarter

11:57 FRND - Doug Pierce 27 yd pass from Tim Rozzell (Noah Gear kick) 05:32 FRND - Mike Hyde 13 yd pass from Tim Rozzell (Noah Gear kick no good)

Third Quarter

04:08 STER - Clay McEachern 4 yd pass from Keoki Burbank (2 point conversion no good)

Fourth Quarter

13:42 FRND - Tim Rozzell 7 yd run (Drew Johnson kick)

12:43 FRND - Doug Pierce 47 yd pass from Tim Rozzell (Drew Johnson

#### **TEAM STATISTICS**

	Sterling	Friends
First Downs	11	21
Rushes/Yards	31/78	45/122
Passing Yards	110	312
Passes (Att/Comp/Int)	19/11/3	32/21/1
Total Plays/Offense	50/188	77/434
Return Yards	114	62
Interception Returns/Yards	1/0	3/26
Fumbles/Lost	2/2	1/1
Punts/Average	4/27.8	3/31.0
Penalties/Yards	3/31	4/45
Possession Time	23:16	36:44

#### **INDIVIDUAL STATISTICS**

Rushing - - Sterling: Colquitt 18-40, Burbank 10-32, McEachern 2-5, Goering 1-1; Friends: Rozzell 15-58 [1 TD], Miles 11-31, Bolander 5-10, Goerzen 6-6, Bening 3-6, Craddock 2-6, Greenbaum 3-4

Passing - Sterling: Burbank 19-11-3-110 [1 TD]; Friends: Rozzell 31-20-1-291 [3 TD], Bristow 1-1-0-21

Receiving - Sterling: Garcia 4-28, McEachern 3-27 [1 TD], Alton 1-4, Davies 1-11, Dunbar 1-15, Kempf 1-25; Friends: Hyde 10-121 [1 TD], Pierce 6-151 [2 TD], Franklin 1-0, Bolander 1-8, Benning 1-13, Sell 1-10, O'Nelio 1-6, Miles 0-3

## Tabor 21, Sterling 47 October 17, 2009 Sterling, Kansas

Tabor College could not handle the Warrior rushing attack as Sterling College was able to pick up its third win of the season in a 47-21 thrashing of the Bluejays in Sterling, Kansas.

The Warrior offensive attack flourished in the game, scoring on the ground and in the air. Four rushing touchdowns and two passing touchdowns combined for six offensive touchdowns, the most in the 2009 season.

Both sides of the ball played well with the offense gaining 427 yards while the defense held Tabor to 191 yards.

#### **SCORING BY QUARTERS**

Tabor College	0	0	7	14	21
Sterling College	20	7	14	6	47

#### SCORING SUMMARY

First Quarter

13:53 STER - Tyler Alton 18 yd pass from Keoki Burbank (Doug Dunn kick no good)

07:20 STER - Keoki Burbank 10 yd run (Doug Dunn kick)

05:00 STER - Joey Garcia 4 yd run (Doug Dunn kick)

Second Ouarter

13:25 STER - Joey Garcia 10 yd pass from Keoki Burbank (Doug Dunn kick) Third Quarter

11:48 STER - Rashard Colquitt 2 vd run (Doug Dunn kick)

08:51 STER - Joev Garcia 6 vd run (Doug Dunn kick

05:31 TABR - Derek Washington 2 yd run (Robert Simmons kick)

Fourth Quarter

14:03 STER - Doug Dunn 25 yd field goal 05:59 STER - Doug Dunn 25 yd field goal

03:15 TABR - Joey Erickson 12 yd run (Stephen Gulledge kick) 02:20 TABR – Teal Stutzman 1 yd fumble return (Stephen Gulledge kick)

#### **TEAM STATISTICS**

	Tabor	Sterling
First Downs	16	23
Rushes/Yards	27/75	59/269
Passing Yards	116	158
Passes (Att/Comp/Int)	27/12/2	17/10/1
Total Plays/Offense	54/191	76/427
Return Yards	137	2
Interception Returns/Yards	1/0	2/14
Fumbles/Lost	4/2	1/1
Punts/Average	6/36.2	4/33.3
Penalties/Yards	7/70	3/40
Possession Time	23:14	36:40

#### **INDIVIDUAL STATISTICS**

Rushing - - Tabor: Washington 16-40 [1 TD], Erickson 2-38 [1 TD], Amos 8-26, Gulledge 1-(-30); Sterling: Coquitt 14-97 [1 TD], Burbank 15-90 [1 TD], Garcia 13-58 [2 TD], Goering 8-29, Drake 4-12, Alton 1-3, McEachern 1-2, Walker 3-(-22)

Passing - Tabor: Amos 23-10-2-91, Gulledge 4-2-0-25; Sterling: Burbank 17-10-1-158 [2 TD]

Receiving - Tabor: Brown 5-44, Jost 3-39, Washington 1-2, LeBeauf 1-11, Yeoman 1-6, Anaya 1-14; Sterling: McEachern 4-95, Garcia 3-23 [1 TD], Dunbar 1-7, Alton 1-18 [1 TD], Colquitt 1-15

# Kansas Wesleyan 18, Sterling 28 October 24, 2009 Sterling, Kansas

Sterling College triumphed over Kansas Wesleyan University by a score of 28-17 in Sterling. The victory came on homecoming for the Warriors.

The Warriors came out of the gates strong, scoring seven points in the first quarter, but trailed at halftime 10-7. Fourteen unanswered points in the third quarter gave the Warriors the lead which they held on to the rest of the way. A touchdown in the fourth quarter sealed the homecoming victory.

Kansas Wesleyan was unable to overcome the Warriors despite having racked up 353 yards of total offense compared to 216 for Sterling.

#### **SCORING BY QUARTERS**

Kan. Wesleyan	0	10	0	8	18
<b>Sterling College</b>	7	0	14	7	28

#### **SCORING SUMMARY**

First Quarter

12:54 STER - Rashard Colquitt 1 yd run (Doug Dunn kick)

Second Ouarter

03:01 KWU - Scotty McKeon 40 yd field goal

00:10 KWU – Doug Webster 1 yd run (Scotty McKeon kick)

Third Quarter

09:55 STER - Renard Bell 75 yd blocked field goal recovery (Doug Dunn kick)

05:30 STER - Joey Garcia 3 yd run (Doug Dunn kick)

Fourth Quarter

11:33 KWU - Rodney Cooper 2 yd run (Rodney Cooper run)

06:02 STER - Rashard Colquitt 7 yd run (Doug Dunn kick)

#### **TEAM STATISTICS**

	KWU	Sterling
First Downs	17	13
Rushes/Yards	40/98	42/134
Passing Yards	255	82
Passes (Att/Comp/Int)	27/17/2	13/9/0
Total Plays/Offense	67/353	55/216
Return Yards	76	45
Interception Returns/Yards	0/0	2/16
Fumbles/Lost	1/1	3/2
Punts/Average	4/35.5	5/39.6
Penalties/Yards	5/57	5/27
Possession Time	30:13	29:47

#### **INDIVIDUAL STATISTICS**

Rushing - **KWU**: Winship 19-43, Webster 15-33 [1 TD], Cooper 3-11 [1 TD], Ham 1-8, Burch 2-3; **Sterling**: Coquitt 18-48 [2 TD], Garcia 9-47, Wray IV 7-31, Frank 1-29, Burbank 5-(-18)

Passing – **KWU**: Webster 27-17-2-255; **Sterling**: Burbank 10-8-0-56, Garcia 3-1-0-26

Receiving – **KWU**: Engelberg 7-133, Berry 3-14, Ham 3-62, Thrush 1-9, Winship 1-5, Hall 1-19, Alsobrook 1-13; **Sterling**: Colquitt 3-34, Garcia 3-31, McEachern 2-9, Dunbar 1-8

## Sterling 35, Bethany 2 October 31, 2009 Lindsborg, Kansas

On Halloween in Lindsborg, Kansas, the Sterling College Warriors were scary good. Bethany College cowered under the Warrior presence in the 35-2 victory for Sterling College.

The Warriors held a 7-0 lead going into halftime where Coach Lambert must have given a wizardly speech because the second half was magic for the Warriors. Sterling scored 28 points in the second half, blistering the Swedes on their path to victory.

Sterling's offense was on fire, averaging 6.3 yards a play while the Warrior defense was able to hold Bethany to a measly 54 yards rushing on 35 attempts for an average of 1.5 yards per carry.

#### **SCORING BY QUARTERS**

Sterling College 0	7	14	14	35
Bethany College 0	0	0	2	2

#### **SCORING SUMMARY**

First Quarter

Second Quarter

14:12 STER – Kerby Rice 18 yd interception return (Doug Dunn kick) Third Ouarter

07:13 STER – David Seda 8 yd pass from Keoki Burbank (Doug Dunn kirk)

00:31 STER – Rashard Colquitt 18 yd run (Doug Dunn kick) Fourth Quarter

14:11 STER – David Wray IV 2 yd run (Doug Dunn kick)

08:22 BTY - Rashard Colquitt -3 yd run (safety)

01:50 STER - David Wray IV 1 yd run (Doug Dunn kick)

#### **TEAM STATISTICS**

	Sterling	Bethany
First Downs	24	20
Rushes/Yards	52/296	35/54
Passing Yards	104	212
Passes (Att/Comp/Int)	12/7/0	41/22/4
Total Plays/Offense	64/400	76/266
Return Yards	24	156
Interception Returns/Yards	4/38	0/0
Fumbles/Lost	3/3	3/1
Punts/Average	2/45.5	3/34.0
Penalties/Yards	6/40	2/20
Possession Time	24:00	35:44

#### **INDIVIDUAL STATISTICS**

Rushing - Sterling: Colquitt 17-124 [1 TD], Wray IV 15-103 [2 TD], Garcia 11-30, Burbank 2-15, Goering 3-12, McEachern 1-6, Bristol 1-6; Bethany: Autry 9-44, Malcolm 8-11, Harris, 9-9, Lumsden 3-8, Parks 1-(-1), J. Johnson 1-(-1), Baker 3-(-6), Ramirez 1-(-10)
Passing - Sterling: Garcia 5-3-0-62, Burbank 7-4-0-42 [1 TD]; Bethany: Baker 34-21-4-198, Lumsden 6-1-0-14, Fambrough 1-0-0-0
Receiving - Sterling: Colquitt 2-19, Garcia 1-10, Lovercamp 1-22, Seda 1-8 [1 TD], McEachern 1-30, Alton 1-15; Bethany: Garza 6-58, Parks 6-47, Anderson 5-58, J. Johnson 3-30, Harris 1-14, S. Johnson 1-5

## Saint Mary 14, Sterling 26 November 7, 2009 Sterling, Kansas

In their final home game of the season, the Warriors took care of the Spires from the University of Saint Mary in a 26-14 win on Senior Day.

Sterling came out and took the lead in the first quarter and never relinquished that lead. At halftime, the Warriors were shutting out Saint Mary 13-0. Saint Mary attacked in the third quarter, cutting the lead by seven points for the fourth quarter. The Warriors survived Saint Mary's comeback attempt by putting 13 more points on the board in the fourth quarter, sealing the victory.

Defense and the ground game were the story again for the Warriors as they held Saint Mary to 260 yards of total offense while gaining 292 yards on the ground.

#### **SCORING BY QUARTERS**

Univ. of St. Mary (	) 0	7	7	14
Sterling College 7	7 6	0	13	26

#### **SCORING SUMMARY**

First Quarter

07:56 STER – Rashard Colquitt 1 yd run (Doug Dunn kick)

Second Quarter

06:09 STER – Cory Dunbar 5 yd pass from Keoki Burbank (Doug Dunn kick no good)

Third Quarter

05:20 USM – Harris Willie 22 yd pass from Chris Joly (Bobby Schattle kick) Fourth Ouarter

13:21 STER – Rashard Colquitt 1 yd run (Doug Dunn kick)

04:51 USM - Tyler Anderson 9 yd pass from Chris Joly (Bobby Schattle kick)

02:31 STER - Rashard Colquitt 44 yd run (Keoki Burbank pass no good)

#### **TEAM STATISTICS**

	St. Mary	Sterling
First Downs	15	17
Rushes/Yards	26/54	49/292
Passing Yards	206	22
Passes (Att/Comp/Int)	38/22/2	13/6/1
Total Plays/Offense	64/260	62/314
Return Yards	90	135
Interception Returns/Yards	1/0	2/10
Fumbles/Lost	0/0	1/0
Punts/Average	5/29.0	3/29.3
Penalties/Yards	3/15	4/30
Possession Time	25:58	33:56

#### **INDIVIDUAL STATISTICS**

Rushing - - **St. Mary**: Joly **18**-63, Willie **1**-3, Ridley **3**-2, Jones **3**-(-3), Robles **1**-(-**11**); **Sterling**: Colquitt **25**-**151** [3 TD], Wray IV **16**-**100**, Burbank **6**-**41**, Goering **1**-4

Passing – **St. Mary**: Joly 33-20-2-195 [2 TD], Robles 5-2-0-11; **Sterling**: Burbank 13-6-1-22 [1 TD]

Receiving – **St. Mary**: Anderson 6-66 [1 TD], Brooks 6-38, Willie 4-48 [1 TD], Walburn 3-37, Joly 1-7, Wallin 1-4, Ridley 1-6; **Sterling**: McEachern 2-4, Colquitt 2-5, Dunbar 2-13 [1 TD]

## Sterling 0, Bethel 30 November 14, 2009 North Newton, Kansas

The Warriors were disappointed in their final game of the 2009 season, traveling to North Newton to lose to Bethel College 0-30.

Bethel jumped on Sterling in the first quarter, scoring 14 points and then added another 13 points in the third quarter. A fourth quarter field goal, pushed the final score to 0-30. Sterling was unable to get anything going offensively while the defense was unable to keep the Threshers out of the endzone.

The running game that was the staple to the Sterling offense all season failed to show up against Bethel. Sterling was only able to gain one yard on the ground against a Bethel defense that confused the Warriors throughout the game.

#### **SCORING BY QUARTERS**

Sterling College	0	0	0	0	0
Bethel College	14	0	13	3	30

#### **SCORING SUMMARY**

First Ouarter

13:56 BETH – James McCartney 3 yd run (Lee Voth-Gaeddert kick) 04:04 BETH – Kyle Berg 14 yd pass from Garrett Hiebert (Lee Voth-Gaeddert kick)

Second Quarter

Third Quarter

07:22 BETH – Lee Voth-Gaeddert 5 yd pass from Garrett Hiebert (Lee Voth-Gaeddert kick no good)

01:00 BETH – Joel Maple 1 yd pass from Garrett Hiebert (Lee Voth-Gaeddert kick)

Fourth Quarter

03:54 BETH - Lee Voth-Gaeddert 25 yd field goal

#### **TEAM STATISTICS**

	Sterling	Bethel
First Downs	9	16
Rushes/Yards	27/1	42/51
Passing Yards	170	274
Passes (Att/Comp/Int)	28/13/2	34/20/1
Total Plays/Offense	55/171	76/325
Return Yards	145	4
Interception Returns/Yards	1/0	1/-1
Fumbles/Lost	5/5	1/1
Punts/Average	5/32.2	4/36.5
Penalties/Yards	1/5	2/10

#### **INDIVIDUAL STATISTICS**

Rushing – **Sterling**: Wray IV **11**-24, Goering 2-6, Colquitt 5-(-1) Burbank 9-(-28); **Bethel**: Peterson 22-40, Vail 2-14, Suchsland 3-9, McCartney 4-8 [1 TD], McNary 1-(-8), Hiebert 9-(-12)

Passing – **Sterling**: Burbank 28-13-2-170; **Bethel**: Hiebert 33-20-0-274 [3 TD], Vail 1-0-1-0

Receiving – **Sterling**: McEachern 6-73, Colquitt 3-13, Alton 2-68, Dunbar 1-7, Kempf 1-9; **Bethel**: Voth-Gaeddert 6-127 [1 TD], Berg 4-53 [1 TD], Morgan 3-42, Benson 2-21, Peterson 1-(-3), McNary 1-22, Regier 1-9, Maple 1-1 [1 TD], Suchsland 1-2

	R	us	hir	ıg
Yr	G	Att	Yds	Av
JR	10	181	835	4.6
JR	7	62	348	5.6
	JR	<b>Yr G</b> JR 10	Yr <b>G Att</b> JR 10 181	Rushir         Yr       G       Att       Yds         JR       10       181       835         JR       7       62       348

Name	Yr	G	Att	Yds	Avg	TD	Yds/G
Colquitt, Rashard	JR	10	181	835	4.6	9	83.5
Wray IV, David	JR	7	62	348	5.6	2	49.7
Garcia, Joey	JR	8	72	283	3.9	5	35.4
Burbank, Keoki	JR	10	75	142	1.9	1	14.2
Goering, Bradley	FR	6	17	66	3.9	0	11.0
Drake, Andrew	S0	2	5	13	2.6	0	6.5
Arnold, Tate	S0	9	1	31	31.0	0	3.4
Frank, Brock	S0	10	1	29	29.0	0	2.9
McEachern, Clay	JR	10	6	11	1.8	0	1.1
Bristol, Brian	SR	8	1	6	6.0	0	0.8
Alton, Tyler	FR	7	1	3	3.0	0	0.4
Walker, Jason	S0	1	3	-22	-7.3	0	-22.0

# **Passing**

Name	Yr	G	Att	Cmp	Int	%	Yds	TD	Avg/G
Burbank, Keoki	JR	10	202	109	12	.540	1101	9	110.1
Garcia, Joey	JR	8	8	4	0	.500	88	0	11.0

# Receiving

Name	Yr	G	Rec	Yds	TD	Yds/C	Yds/G	R/G
Garcia, Joey	JR	8	35	287	1	8.2	35.9	4.4
McEachern, Clay	JR	10	31	379	2	12.2	37.9	3.1
Colquitt, Rashard	JR	10	18	139	1	7.7	13.9	1.8
Dunbar, Cory	S0	10	12	132	2	11.0	13.2	1.2
Alton, Tyler	FR	7	8	143	2	17.9	20.4	1.1
Seda, David	JR	1	1	8	1	8.0	8.0	1.0
Davies, Jason	FR	2	2	19	0	9.5	9.5	1.0
Lovercamp, Jonathon	S0	3	2	33	0	16.5	11.0	0.7
Kempf, Paul	SR	3	2	34	0	17.0	11.3	0.7
Drake, Andrew	S0	2	1	4	0	4.0	2.0	0.5
Wray IV, David	JR	7	1	11	0	11.0	1.6	0.1

# Scoring (TD's)

Name	Yr	G	TD	Rush	Recv	Ret	2XPT	Pts	Pts/G
Seda, David	JR	1	1	0	1	0	0	6	6.0
Colquitt, Rashard	JR	10	10	9	1	0	0	60	6.0
Garcia, Joey	JR	8	6	5	1	0	0	36	4.5
Alton, Tyler	FR	7	2	0	2	0	0	12	1.7
Wray IV, David	JR	7	2	2	0	0	0	12	1.7
McEachern, Clay	JR	10	2	0	2	0	0	12	1.2
Dunbar, Cory	S0	10	2	0	2	0	0	12	1.2
Bell, Renard	FR	8	1	0	0	1	0	6	0.8
Rice, Kerby	FR	9	1	0	0	1	0	6	0.7
Burbank, Keoki	JR	10	1	1	0	0	0	6	0.6

# **Scoring (Kicking)**

Name	Yr	G	PAT	FGs	Pts	Pts/G
Dunn. Doug	FR	10	23	4	35	3.5

# **All Purpose**

	Name	Yr	G	Rush	Rec	Pt Rt	<b>KO Rt</b>	Other R	tTotal	Avg/G
	Colquitt, Rashard	JR	10	835	139	0	125	0	1099	109.9
	Garcia, Joey	JR	8	283	287	17	109	0	696	87.0
	Wray IV, David	JR	7	348	11	0	0	0	359	51.3
	McEachern, Clay	JR	10	11	379	0	44	0	434	43.4
	Dunbar, Cory	S0	10	0	132	0	217	0	349	34.9
	Alton, Tyler	FR	7	3	143	0	71	0	217	31.0
	Talton, Michael	S0	4	0	0	31	0	33	64	16.0
	Burbank, Keoki	JR	10	142	0	0	0	0	142	14.2
	Kempf, Paul	SR	3	0	34	0	0	0	34	11.3
	Lovercamp, Jonathon	S0	3	0	33	0	0	0	33	11.0
	Goering, Bradley	FR	6	66	0	0	0	0	66	11.0
	Bell, Renard	FR	8	0	0	0	0	85	85	10.6
	Davies, Jason	FR	2	0	19	0	0	0	19	9.5
	Seda, David	JR	1	0	8	0	0	0	8	8.0
	Bristol, Brian	SR	8	6	0	0	48	0	54	6.8
ı	Riner, Andrew	JR	2	0	0	13	0	0	13	6.5
	Rice, Kerby	FR	9	0	0	0	0	34	34	3.8
ı	Arnold, Tate	S0	9	31	0	0	0	0	31	3.4
	Frank, Brock	S0	10	29	0	0	0	1	30	3.0
	Morley, Mark	S0	10	0	0	0	21	0	21	2.1
	Harmon, Danny	FR	7	0	0	0	0	14	14	2.0
	Lott, Andrew	SR	10	0	0	0	0	14	14	1.4
	Drake, Andrew	S0	2	13	4	0	-46	0	-29	-14.5
	Walker, Jason	S0	1	-22	0	0	0	0	-22	-22.0
	Tesfay, Sened	FR	2	0	0	23	0	-94	-71	-35.5



### 2009 Defensive Stats

	Tackles									
Name	GP	SoloTkl	AstTkl	TotTkl	TFL	TFLYds				
Lott, Andrew	10	40	27	67	7.0	10.5				
Hejny, Justin	10	38	27	65	6.0	35.5				
Kingsbury, Austin	10	32	24	56	9.5	52.5				
Frank, Brock	10	29	25	54	0.0	0.0				
Burgess, Quinten	10	25	20	45	5.0	19.5				
Harmon, Danny	7	23	22	45	2.0	11.0				
Murphy, Lance	10	10	27	37	0.5	0.5				
Rice, Kerby	9	14	16	30	5.0	28.5				
Arnold, Tate	9	17	10	27	0.5	1.0				
Morley, Mark	10	11	14	25	3.0					
Guthmiller, David	9	12	11	23	7.5	36.5				
Gillen, Brayton	9	9	11	20	1.5	1.5				
Bell, Renard	8	11	8	<b>1</b> 9 0.	0	0.0				
Jones, Michael	8	6	11	17	4.0	17.0				
Talton, Michael	4	12	4	16	0.0					
D'Amico, Jason	9	9	6	<b>1</b> 5	1.0	3.0				
Bristol, Brian	8	11	3	14	0.0					
Mestdagh, Sean	7	5	6	11	0.0					
Noller, Brian	6	4	3	7	0.0	0.0				
Schoepflin, Jeremiah	3	1	4	5	0.0	0.0				
Goering, Bradley	6	3	2	5	0.0					
Riner, Andrew	2	1	2	3	0.0					
Tesfay, Sened	2	3	0	3	0.0	0.0				
Alton, Tyler	7	1	2	3		0.0				
Koops, Steffan	3	3	0	3	0.0					
McEachern, Clay	10	2	0	2	0.0					
Colquitt, Rashard	10	2	0	2		0.0				
Garcia, Joey	8	2	0	2	0.0					
Burbank, Keoki	10	0	1	1	0.0					
Dunbar, Cory	10	1	0	1	0.0					
Hensley, Mike	1	0	1	1	0.0					
Patee, Dustin	1	1	0	1	1.0					
Dobbins, Erik	2	0	1	1	0.0					
Engelken, Shane	2	0	1	1		4.0				
Keenan, Chandler	1	1	0	1	0.0					
Morrison, Brad	1	1	0	1	0.0					
Dunn, Doug	10	1	0	1		0.0				
Kempf, Paul	3	0	1	1	0.0					
True, Bryce	1	1	0	1	0.0	0.0				
Dominquez, Andrew	1	1	0	1	1.0	1.0				
1										

# Sacks

Name	Yr	G	Solo	Ast	Tot	Yds	Sack/G
Hejny, Justin	SR	10	5	1	5.5	34.0	0.6
Kingsbury, Austin	SR	10	4	1	4.5	33.0	0.5
Rice, Kerby	FR	9	3	1	3.5	25.0	0.4
Guthmiller, David	FR	9	3	2	4.0	31.5	0.4
Burgess, Quinten	FR	10	2	0	2.0	<b>1</b> 5.0	0.2
Harmon, Danny	FR	7	1	0	1.0	10.0	0.1
Gillen, Brayton	S0	9	0	1	0.5	0.5	0.1

# **Forced Fumbles**

Yr	G	Num	FF/GM
FR	2	1	0.500
SR	10	2	0.200
SR	10	1	0.100
S0	10	1	0.100
FR	10	1	0.100
	FR SR SR SO	FR 2 SR 10 SR 10	FR 2 1 SR 10 2 SR 10 1 SO 10 1

#### **Interceptions** Yds BrUp Int/G Name G Int 1.0 Talton, Michael SO 4 4 33 0 2 4 0.4 Lott, Andrew SR 10 4 14 0 Bell, Renard FR 8 3 10 0 0.4 Frank, Brock SO 10 3 0 0 0.3 Rice, Kerby FR 9 2 34 1 0 0.2 Kingsbury, Austin SR 10 2 0 0 3 0.2 Hejny, Justin SR 10 1 0 0 0 0.1

SO 9 1

FR 7 1

# **Punting**

0

0 1

0

14 0

0.1

0.1

Name	Yr	G	Punts	Yds	Avg
Arnold, Tate	S0	9	1	43	43.0
Wheeler, Josh	S0	10	42	1444	34.4
Drake, Andrew	S0	2	1	31	31.0

Arnold, Tate

Harmon, Danny

# **Punt Returns**


Name	Yr	G	Ret	Yds	TD	Avg
Riner, Andrew	JR	2	1	13	0	13.0
Tesfay, Sened	FR	2	2	23	0	11.5
Garcia, Joey	JR	8	3	17	0	5.7
Talton, Michael	S0	8	13	102	0	7.8

## **Kick Off Returns**

Name	Yr	G	Ret	Yds	TD	Avg
Bristol, Brian	SR	8	2	48	0	24.0
Alton, Tyler	FR	7	3	71	0	23.7
McEachern, Clay	JR	10	2	44	0	22.0
Garcia, Joey	JR	8	5	109	0	21.8
Dunbar, Cory	S0	10	10	217	0	21.7
Morley, Mark	S0	10	1	21	0	21.0
Colquitt, Rashard	JR	10	7	125	0	17.9
D'Amico, Jason	SR	9	1	0	0	0.0
Lovercamp, Jonathon	S0	3	1	0	0	0.0
Drake Andrew	SO	2	1	-46	Ο	-46 0



## **Rashard Colquitt - KCAC All-Conference 1st Team Running Back**



Rashard Colquitt

Junior

Running Back

Ht. 5'10"

Wt. 205

Corrigan, Texas

#### **Statistics**

Rush Att.	Rush Yds.	Rush Avg.	Rush TD	Yds/G
181	835	4.6	8	83.5

Rec.	Rec. Yds.	Rec. TD	Yds/C	Yds/G	Rec/G
18	139	1	7.7	13.9	1.8

# Mike Danski - KCAC All-Conference 2nd Team Offensive Line



Mike Danski

Junior


**O-Lineman** 

Ht. 5'10"

Wt. 270

Venice, Florida

#### Austin Kingsbury - KCAC All-Conference 2nd Team Linebacker



**Austin Kingsburry** 

Senior

Linebacker

Ht. 5'11"

Wt. 195

**Smith Center, Kansas** 

## **KCAC All-Conference Honorable Mention**

Ray Smith - Senior - Offensive Line - 5'10" - 275 lbs. - Chunchula, AL

Drew Lott - Junior - Defensive Back - 6'0" - 180 lbs. - Sterling, KS

Justin Hejny - Senior - Linebacker - 5'7" - 185 lbs. - Olmitz, KS

Quinton Burgess - Senior - Defensive Line - 6'0" - 265 lbs. - Waylland, MI

Mike Jones - Sophomore - Defensive Line - 6'1" - 230 lbs. - Houston, TX

## **Sterling Facilities**

#### **SMISOR STADIUM**

Smisor Stadium, the beneficiary of a 1.2 million dollar renovation in the summer of 2008 is the home of the Sterling College Warrior football program.

The renovation was made possible from a lead gift from a former football alum as well as the Sterling School district. With a seating capacity of 3,000, Smisor is a great setting for college football and a dominate landmark on the Sterling College campus. Smisor Stadium also houses the football conference room, football locker room and Coaching Offices.



The Smisor Stadium project also included a complete renovation of the press box, which more than doubled its size; there are four separate seating areas across the facility. There are two main press areas that are capable of comfortable seating ten persons each, equipped with radio hookups and wireless internet. Adjacent to each main press box are

#### McCRACKEN FIELD

With the renovation, the pitch is now a perfectly crowned natural fescue/ bluegrass blend guaranteed to add to the aesthetics of the facility.

An underground sprinkler system was also recently installed. The irrigation project was made possible through lead gifts from Anna Smisor-Smith and the Sterling Rotary.

A new commercial turf mower was also purchased through fundraising efforts for the new grass and sprinklers allowing Mc-Cracken Field to be maintained at a professional quality.



#### **PRESS BOX**



coaching boxes. These boxes allow for the seating of six coaches comfortably. Each box is equipped with temperature regulation in addition to the stunning views of one of the finest natural turf fields in the state.

**LOCKER ROOM** 





# "More than Sport"

The Sterling College Athletic Department exists to form men and women who pursue all life endeavors with fervor, resolve, and true Christian spirit. Intercollegiate athletics at Sterling College is co-curricular. It is instrumental in the education of the whole person.

- We desire to teach and learn Christian principles through everyday life experience in sport.
- We desire to purposefully build meaningful, lifelong relationships with coaches and student athletes.
- We desire to play our sport with passion, dignity, and respect

We will demonstrate and develop excellence in the following areas:

Character: "Who we are on the inside matters"

- Develop personal traits common to success
- Grow in our role as positive, influential leaders

Community: "Team"

Selflessly give of ourselves to teammates and the team Generously see and encourage the best in all people

Competence: "Greatness is a decision"

Aim for excellence in all areas, through intelligent, persistent hard work. Promote discipline and lifelong habits of achievement

