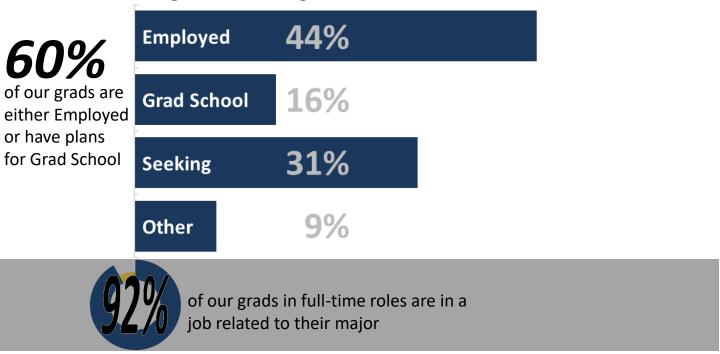
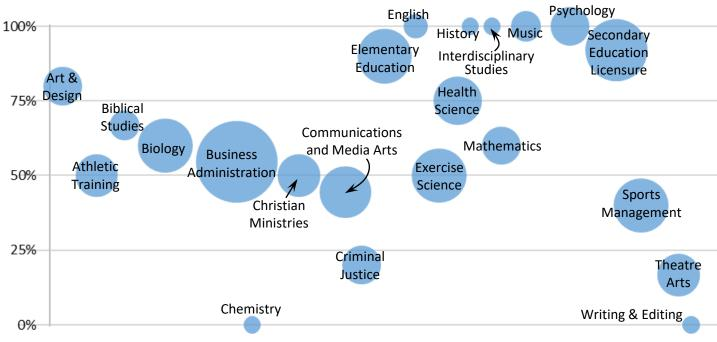
# Sterling College Career Outcomes Class of 2018

#### What are Sterling Grads Doing Now?



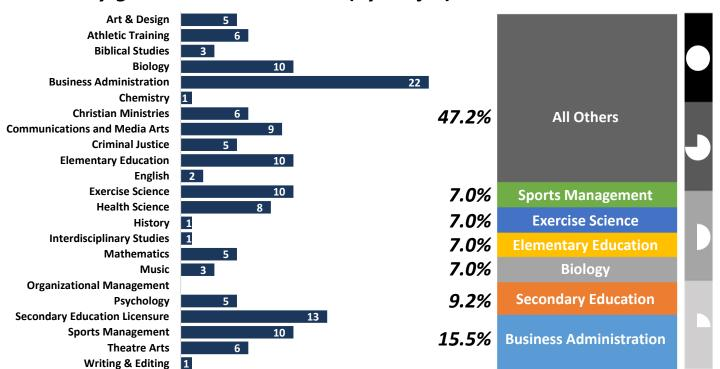
### How many are Employed or have Grad School Plans (by Major)?



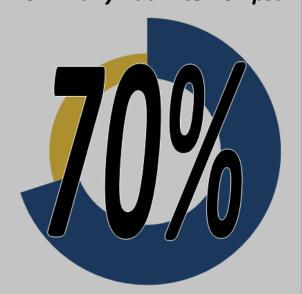
- \* The size of each circle represents the number of graduates
- \* The center of each circle corresponds to the percent of grads employed or with grad school plans

# Sterling College Career Outcomes Class of 2018

#### How many graduates did we have (by Major)?



#### How many had internships?



... of our students had at least 1 internship before graduation.

## Where were those internships?



Our students had internships in <u>10</u> states, Angola, and Japan. By far, most of the internships were in Kansas...not surprising since many are worked on and around campus, and the school districts where our future-teachers perform their clinical teaching tend to be close to campus.

# **Sterling College Career Outcomes Class of 2018**

		What Are They Doing?					Internships		
				Grad		% Job or			
	Grads	Employed	Seeking	School	Other	Grad School	Yes	No	%
Art & Design	5	4	1	0	0	80%	1	2	33%
Athletic Training	6	2	1	1	2	50%	1	3	25%
Biblical Studies	3	1	0	1	1	67%	2	0	100%
Biology	10	1	4	5	0	60%	4	4	50%
Business Administration	22	12	8	0	2	55%	22	0	100%
Chemistry	1	0	1	0	0	0%	0	1	0%
Christian Ministries	6	3	2	0	1	50%	5	1	83%
Communications and Media Arts	9	3	5	1	0	44%	7	2	78%
Criminal Justice	5	1	3	0	1	20%	4	1	80%
Elementary Education	10	9	0	0	1	90%	10	0	100%
English	2	2	0	0	0	100%	1	1	50%
Exercise Science	10	2	3	3	2	50%	6	3	67%
Health Science	8	0	2	6	0	75%	0	5	0%
History	1	1	0	0	0	100%	1	0	100%
Interdisciplinary Studies	1	1	0	0	0	100%	1	0	100%
Mathematics	5	3	1	0	0	60%	3	2	60%
Music	3	3	0	0	0	100%	2	1	67%
Organizational Management	0	0	0	0	0		0	0	
Psychology	5	2	0	3	0	100%	1	4	20%
Secondary Education Licensure	13	12	1	0	0	92%	12	0	100%
Sports Management	10	2	5	2	1	40%	8	2	80%
Theatre Arts	6	0	5	1	0	17%	2	4	33%
Writing & Editing	1	0	0	0	1	0%	1	0	100%
Total Sterling College	122	54	38	19	11	60%	78	34	70%

### **Employers Include:**

































#### **Grad Schools Include:**

















