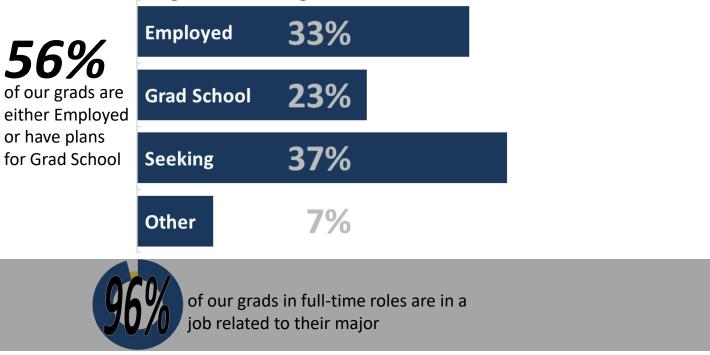
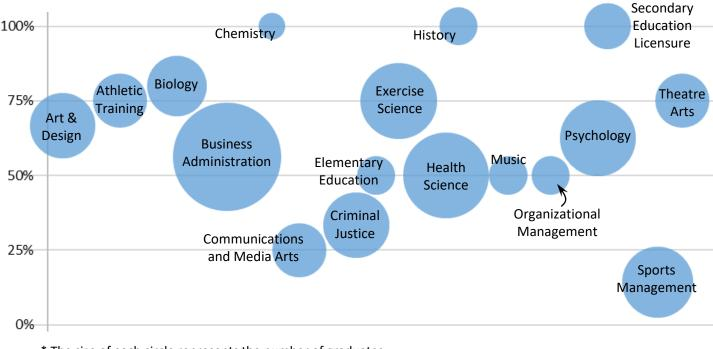
# Sterling College Career Outcomes Class of 2020

#### What are Sterling Grads Doing Now?



## How many are Employed or have Grad School Plans (by Major)?



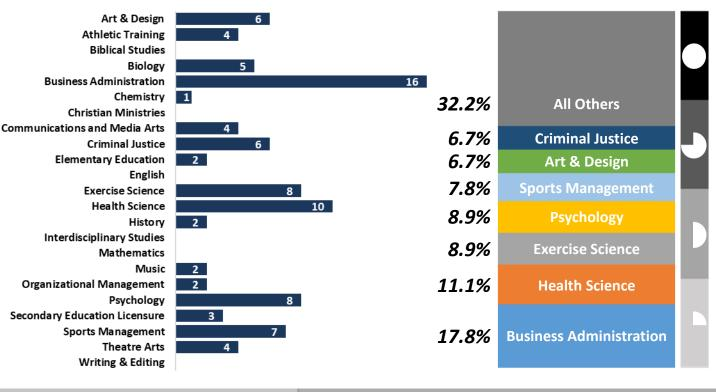
\* The size of each circle represents the number of graduates

\* The center of each circle corresponds to the percent of grads employed or with grad school plans

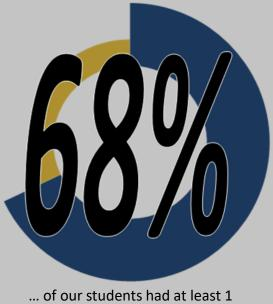
Data is as of 8/10/20 and was gathered from graduate surveys, updates provided to Career Services, LinkedIn Profiles, and information provided by faculty.

# Sterling College Career Outcomes Class of 2020

#### How many graduates did we have (by Major)?

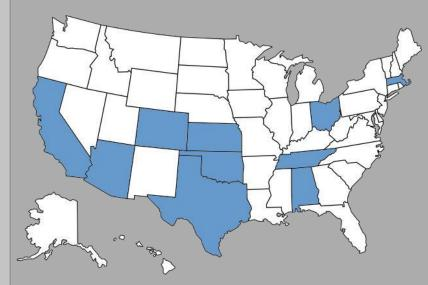


#### How many had internships?



internship before graduation.

## Where were those internships?



Our students had internships in <u>10</u> states, Washington DC, Costa Rica, Italy, Paraguay, and Puerto Rico.

## Sterling College Career Outcomes Class of 2020

Di	<u>u 5</u> '	e 3
----	--------------	-----

		What Are They Doing?				Internships			
				Grad		% Job or			
	Grads	Employed	Seeking	School	Other	Grad School	Yes	No	%
Art & Design	6	4	2	0	0	67%	3	2	60%
Athletic Training	4	0	1	3	0	75%	0	3	0%
Biblical Studies	0	0	0	0	0		0	0	
Biology	5	2	1	2	0	80%	5	0	100%
Business Administration	16	6	6	3	1	56%	16	0	100%
Chemistry	1	0	0	1	0	100%	1	0	100%
Christian Ministries	0	0	0	0	0		0	0	
Communications and Media Arts	4	1	2	0	1	25%	1	1	50%
Criminal Justice	6	2	2	0	2	33%	5	1	83%
Elementary Education	2	1	1	0	0	50%	2	0	100%
English	0	0	0	0	0		0	0	
Exercise Science	8	5	1	1	1	75%	8	0	100%
Health Science	10	0	5	5	0	50%	2	8	20%
History	2	0	0	2	0	100%	1	1	50%
Interdisciplinary Studies	0	0	0	0	0		0	0	
Mathematics	0	0	0	0	0		0	0	
Music	2	1	1	0	0	50%	1	0	100%
Organizational Management	2	1	1	0	0	50%	1	1	50%
Psychology	8	3	3	2	0	63%	2	4	33%
Secondary Education Licensure	3	3	0	0	0	100%	3	0	100%
Sports Management	7	0	5	1	1	14%	6	1	86%
Theatre Arts	4	2	1	1	0	75%	1	3	25%
Writing & Editing	0	0	0	0	0		0	0	
Total Sterling College	79	26	29	18	6	56%	49	23	68%

### **Employers Include:**

# KansasCity Fellows



Data is as of 8/10/20 and was gathered from graduate surveys, updates provided to Career Services, LinkedIn Profiles, and information provided by faculty.