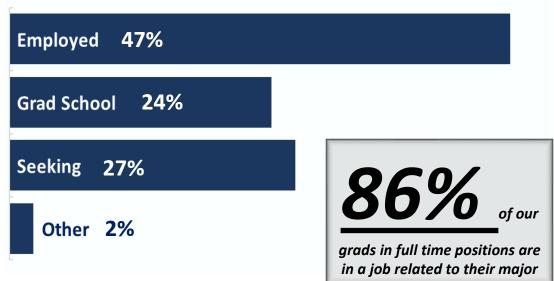
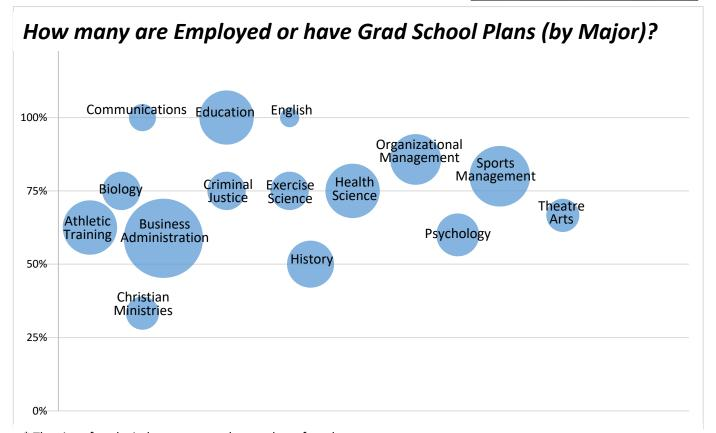
## Sterling College Career Outcomes Class of 2023

#### What are Sterling Grads Doing Now?

71%
of our grads are either Employed or have plans for Grad School



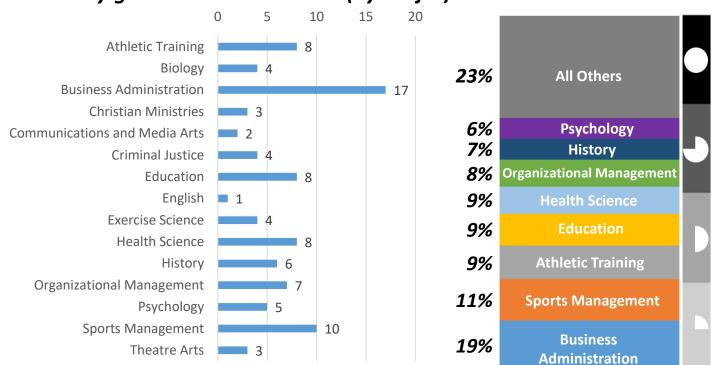


<sup>\*</sup> The size of each circle represents the number of graduates

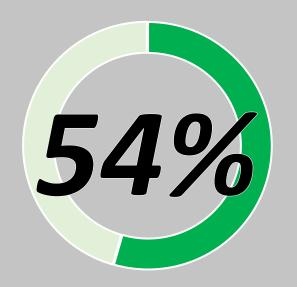
<sup>\*</sup> The center of each circle corresponds to the percent of grads employed or with grad school plans

## Sterling College Career Outcomes Class of 2023

#### How many graduates did we have (by Major)?

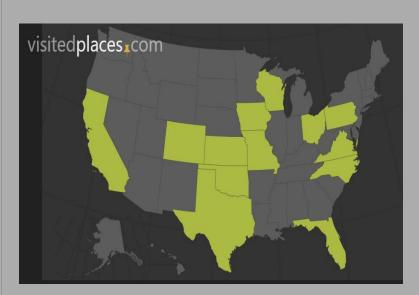


#### How many had internships?



... of our students had at least 1 internship before graduation.

#### Where were those internships?



Our students had internships in 13 states.

# Sterling College Career Outcomes Class of 2023

		What Are They Doing?												ips	Related to Major?					
	Grads	Employed		Seeking		Grad School		Other		% Job or Grad School	Yes	No	%		Very	Somewhat	Not at All	V+	s %	
Athletic Training		8	4 50	)%	3 38%	6	1 139	% o	09	63%	:	1	7	13%	2		0	0	2	5
Biology		4	1 25	5%	1 25%	6 :	2 509	% 0	09	% 75%	(	)	4	0%	1		0	0	1	10
Business Administration		17	8 4	7%	6 35%	6 :	2 129	% 1	69	% 59%	1	7	0	100%	4	: :	2	0	6	7
Christian Ministries		3	1 3	3%	2 679	6 (	0 09	% 0	09	% 33%	3	3	0	100%	C	) (	0	0	0	
Communications and Media Arts		2	1 50	)%	0 09	6 :	1 509	% 0	09	6 100%	:	1	1	50%	1		0	0	1	10
Criminal Justice		4	3 75	5%	0 09	6 (	0 09	% 1	259	% 75%	4	4	0	100%	2		0	0	2	6
Education		8	8 100	)%	0 09	6 (	0 09	% O	09	6 100%	:	1	7	13%	8	3	0	0	8	10
English		1	1 100	)%	0 09	6 (	0 09	% O	09	6 100%	(	)	1	0%	1		0	0	1	10
Exercise Science		4	3 75	5%	1 25%	6 (	09	% 0	09	% 75%	4	1	0	100%	3	: 1	D	0	3	10
Health Science		8	2 25	5%	2 25%	6	4 509	% O	09	% 75%	:	2	6	25%	2		0	0	2	10
History		6	3 50	)%	3 50%	6 (	09	% 0	09	% 50%	(	)	6	0%	3		D	0	3	10
Organizational Management		7	3 43	3%	1 149	6 :	3 439	% O	09	% 86%	(	)	7	0%	3		0	0	3	10
Psychology		5	1 20	)%	2 40%	6 :	2 409	% O	09	60%	!	5	0	100%	1		0	0	1	10
Sports Management		10	1 10	0%	2 20%	6	7 709	% O	09	% 80%	10	)	0	100%	1		0	0	1	10
Theatre Arts		3	2 6	7%	1 33%	6 (	0 09	% 0	09	67%	:	1	2	33%	2		0	0	2	10
Total		10 4		2	4	22		2			40	,	14	E/19/	2/		,	n :		96

#### **Employers Include:**



























### **Grad Schools Include:**















