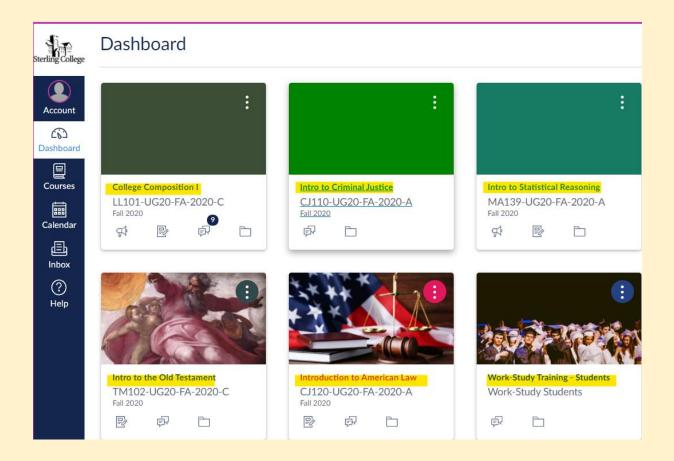
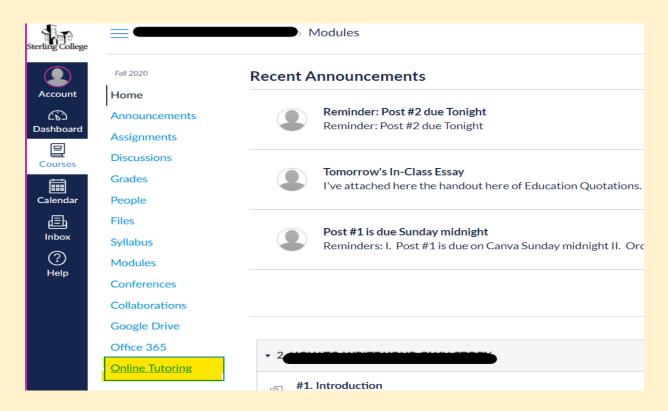
How to Use Tutor.com

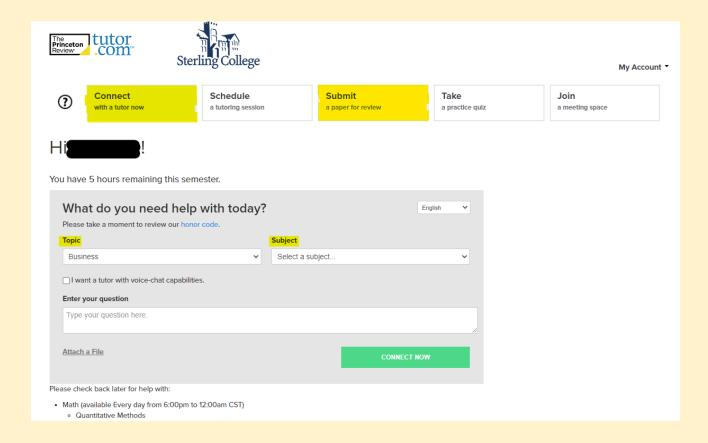
Get Professional Tutoring Help 24/7 online

- 1) Log into your Canvas
- 2) Select any course on your Canvas Dashboard



- 3) On the left-hand side of your course Navigation list look for "Online Tutoring"
 - a. Select the "Online Tutoring" link on the bottom of that list
 - b. This will lead you to the Tutor.com platform & tutors you can receive help from.



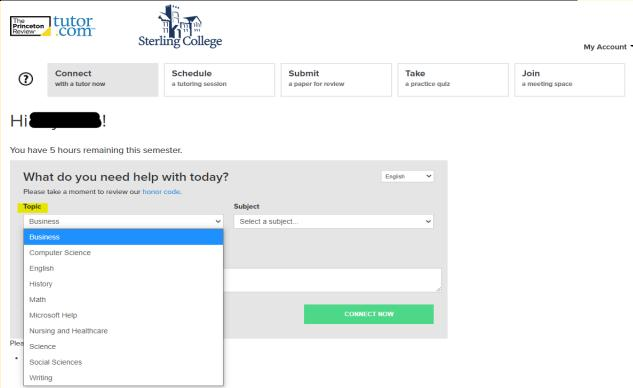


Tutor.Com Features

- a. You can connect with a Live Tutor
- b. Schedule a time with a tutor at a set time that works for you later in the day
- c. **Submit your Paper to the Writing Center**, and have it corrected within 12-hours of your submission
- d. Take practice quizzes that help assess how ready you are for a subject
- e. Save Tutoring lessons, or notes/ transcripts on "My Account"
- f. Receive tutoring in some select languages including Spanish.

Subjects Available for Tutoring

a. Business
b. Computer Science
c. English
d. History
e. Math
f. Microsoft Help
g. Nursing and Healthcare
h. Science
i. Social Science
j. Writing Help



How to connect with "Live Writing Help" or "ESL Writing Help"

To receive "Live Writing" help or "ESL Writing" help:

- 1. Under "Topics" Select "Writing"
- 2. Under "Subject" select "Live Writing" or "ESL Writing"
- 3. Attach your essay under "Attach a File"
- 4. Connect with a tutor by selecting "Connect Now".

